

Primary 1 to 3 Free School Meals Pilot The East Ayrshire Experience







Andrew Kennedy : Head of FM

### WHERE IS EAST AYRSHIRE?

**Robert Burns Country** 

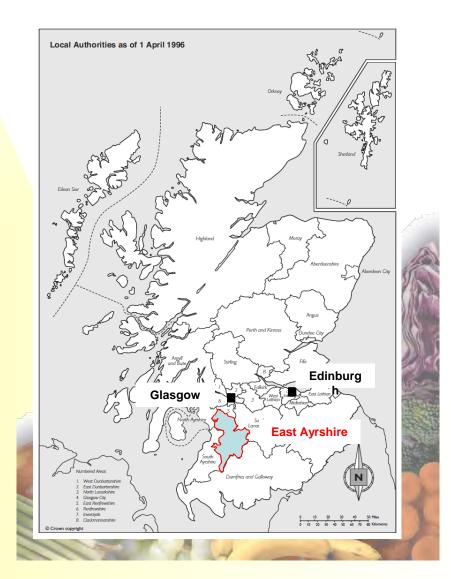
#### **General Statistics**

Population 120,000 Urban and Rural High Multiple Deprivation areas Unemployment EAC 6.1% v Scot. 4.3% Poor Health Indicators 64% overweight

### **Education & School Meals**

43 Primary Schools Primary Roll: 9388 to 8792 last 5 years Free Meal Entitlement: 19% to 33% Food For Life Gold Accreditation Local Procurement & Ethical incentives APSE Awards 2010, 2011





Wealthier, Fairer, Smarter, Healthier, Safer, Greener

#### School Food is high on the Agenda

Contribution to wider national themes More than just a commercial service Directly supporting families Media interest

#### **Policy Framework**

Curriculum for Excellence Obesity Strategy & health Sustainability & sourcing Procurement & Local Economy



- 1. Whole School Approach
- 2. Better Quality food and Portions
- 3. National Nutrient & Food Standards
- 4. Closer to an Health & Education Service than a Commercial Service





Free School Meals for Primary 1 to 3

#### **The Aim**

'To improve health by encouraging good eating habits at a young age'

#### **The Approach**

5 local authorities involved 35,000 pupils within the pilot £5 million investment from Government Ran from October 2007 to June 2008

#### **The Context**

A variety of rural and urban schools A mixture of levels of deprivation Feedback sought from all stakeholders Independent evaluation









## THE DUTCOMES AND RESULTS

### Free School Meals for Primary 1 to 3

#### Improvement in uptake

Uptake among all P1-P3 pupils increased from 53% to 75% P1-3 pupils who would have paid - 41% to 69% Children entitled to Free School Meals rose - 89% to 94% Rise in P 4-7 uptake from 47% to 50%

#### No unexpected impacts or barriers

They like the food provided Physical space and Time pressures Because they are provided free Required flexible, practical solutions Because their friends Adequate-lead in time to plan and organise No adverse impact on the quality or quantity of food Minimal impact on school staff but a variable increase in catering staff Additional assistance in the dining room v teacher goodwill

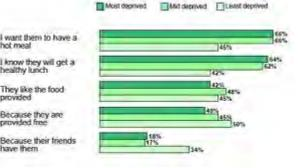
#### Health context and wider Benefits

Some evidence the trial had a positive impact on the home environment Opportunity for children to try new foods Depending on how the service is organised socialisation benefits Greatest improvement across the most deprived communities



hot meal

healthy lunch





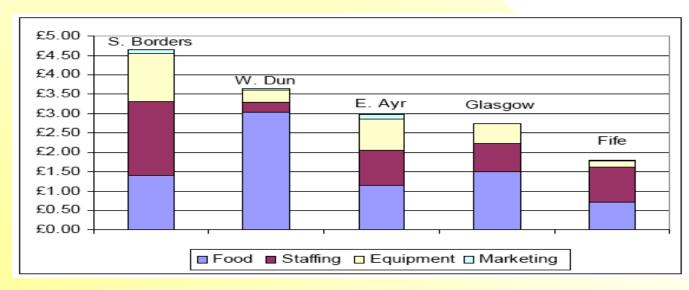
## THE DUTCOMES AND RESULTS

Free School Meals for Primary 1 to 3

#### Costs

£1.79 per additional meal in Fife to £4.65 in Scottish Borders Costs were higher where the increase in uptake was Historically low, or where poor infrastructure Economies of scale and productivity improvements can reduce costs Start up costs need not be replicated in future years Account for loss of income Conclude that each Local Authority's costs will be unique

### Food, Staffing, Equipment and Marketing Costs









## THE DUTCOMES AND RESULTS

Free School Meals for Primary 1 to 3

#### **Local Issues**

- Good planning and good co-ordination beforehand
- Teachers, and catering staff very positive
- Popular service with parents
- Significantly increased uptake spiked at 80% stabilised at 70% (1,000 more children)
- Operated a family service to create a social ambience
- Identified need for assistance in the dining room.
- Small children need good organisation, support, encouragement
- Small number of schools did not have the space or capacity
- The trial improved the viability of the service and maintained employment where school rolls were declining
- We maintained Food for Life Gold Standard Service
- Substantial anecdotal evidence that behaviour and eating habits improved and sometimes benefit carried into the home











### CONCLUSIONS FOR IMPLEMENTATION

Free School Meals for Primary 1 to 3

### What to think about

Involvement of school and Head Teacher
Early identification of issues per school
Simplify menu and experience where possible
Base staffing on target productivity and uptake
Monitor food costs, uptake and income
Identify staffing for dining hall support
Utilise opportunity to promote full service
Marketing and communication with parents









## **ANDREW KENNEDY**

Head of Facilities Management Educational and Social Services East Ayrshire Council Tel: 01563 576089 email: <u>Andrew.Kennedy@east-ayrshire.gov.uk</u>

