

### Be part of the conversation! Follow APSE on Twitter and LinkedIn





@apseevents
@apsenews

**@APSE - Association for Public Service Excellence** 



### Public Sector Finances The Key Issues

**apse** Association for Public Service Excellence

### 2008....



## **Public spending cuts**

- 2008 global economic collapse
- Austerity the answer significant contraction in spending 2008 > 2010 > 2019..
- Chancellor promises 1.2% increase 2020/2021... no where near enough!
- Not the end of austerity



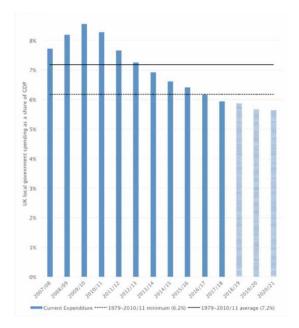
# **Local Government Spending**

### The headlines of austerity

- Over the nine years from 2009/10 to 2017/18, the resources devoted to neighbourhood
- Services across England, Wales and Scotland fell 27 per cent, equal to £8.9bn at 2017/18 prices.
- This is against the background of a real fall in total UK local government spending over the same period of 19 per cent.

apse Association for Public Service Excellence

### Spending against GDP





### Non-social care services?

- Neighbourhood services
- £8.9 Billion less since 2009/2010 to 2017/2018
- So a bigger share to 'frontline' services'
- £3.2 Billion to restore spending to 2013 levels or 12% increase
- Share of GDP is now less than in 1948!
- Narrative of Local Government is 'its all about social care'

**apse** Association for Public Service Excellence

### **Social Care**



### More money for social care?

- Across the UK, more people work in social care than in the NHS
- Social care representing 6% of total UK employment
- Adult social care spending fallen by 9.9% between 2009/10 and 2016/2017.

### Social care demand

- In England the financial thresholds to access social care are 12% lower (in real terms) in 2018/19 than they were in 2010/11, meaning fewer people are now eligible for publicly funded social care.
- About 400,000 fewer adults received social care services in 2013/14 than in 2009/10
- Local authorities have had to prioritise funding for people with the most severe care needs.



### Cuts to social care =

- Increased demand on A&E services
- Public funding is not only not keeping pace, but has declined in real terms
- 13 per cent between 2009/10 and 2015/16.

### How is social care funded:

- Council tax £8.0 billion (38.6%)
- Business rates £3.8 billion (18.1%)
- Other income (predominantly NHS partnerships) £3.2 billion (15.5%)
- Government grants £3.0 billion (14.7%)
- Care user contributions £2.7 billion (13.1%)



# Changes to local council funding

- RSG all but disappears
- Reliance on Council Tax
- Reliance on Business Rates
- Poorest areas hardest hit



### Fair funding review

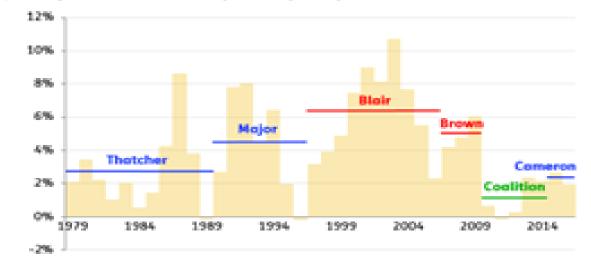


**apse** Association for Public Service Excellence

# **NHS funding**

#### Changes in UK public spending on health

Annual growth rate" and government averages in real UK public spending on health, financial years beginning 1979 to 2016



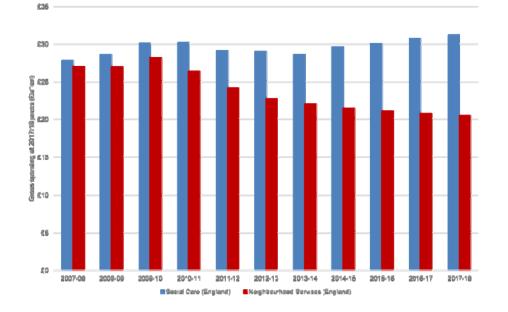
"Using the GDP deflator from the Office for Budget Responsibility

## Is it enough?

- £30 billion deficit
- £22 billion 'productivity' savings
- £8 billion to be met by Government..
- Gov. claim to have given more..
- But.... £22 billion 'productivity' savings. Unprecedented? Unachievable?



# Neighbourhoods squeezed? But so have care services.....



### If care services not rationed...

- Local government funding would be much much worse
- If neighbourhood services not squeezed social care would be much much worse...
- If local government properly funded the NHS pressures would be less!



### Solutions?

- Taxation?
- Hypothecated tax for social care?
- Public health investment?
- Insourcing social care
- Housing standards?
- Poverty! Pensions! Decent Employment!

Association for Public Service Excellence

#### **Rebuilding Capacity**

The case for insourcing public contracts

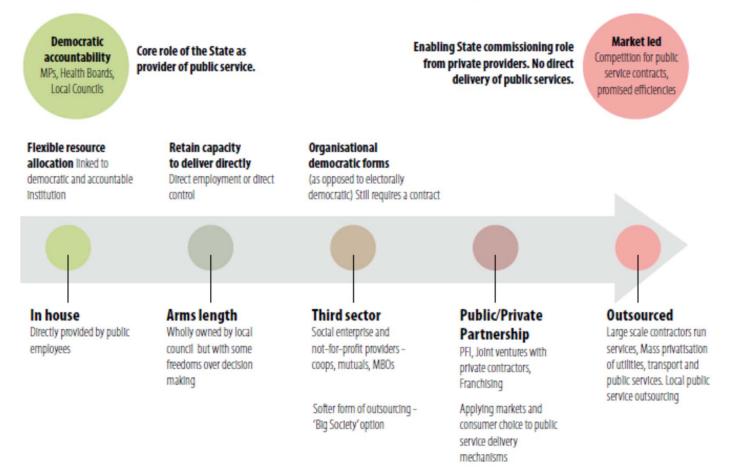


www.apse.org.uk

aose`

**PSE** Association for Public Service Excellence

#### Chart 1: The State as the provider to the enabling model



## **Community wealth prism?**

- Adoption of social value in procurement
- Partners anchor institutions
- Schools, NHS, Universities, Council Suppliers
- Outcomes circular wealth within the local economy




# Is subsidiary part of community wealth?

- Yes!
- Local employment
- Pay and the local economy
- Jobs, training, skills......
- Child well-being

Association for Public Service Excellence

### Over to you.....



# **NEW MUNICIPALISM**

Delivering for local people and local economies

**apse** Association for Public Service Excellence

### **Contact details**

### Mo Baines, Head of Communication and Coordination

Email: mbaines@apse.org.uk

#### @apseevents @apsenews

Association for Public Service Excellence 2nd floor Washbrook House, Lancastrian Office Centre, Talbot Road, Old Trafford, Manchester M32 0FP. telephone: 0161 772 1810 fax: 0161 772 1811 web:www.apse.org.uk

