

Be part of the conversation! Follow APSE on Twitter and LinkedIn



- @apseevents
- @apsenews



@APSE - Association for Public Service Excellence



Challenges and opportunities in FM, Catering and cleaning



Local Government Context













www.apse.org.uk

apse seminars








www.apse.org.uk



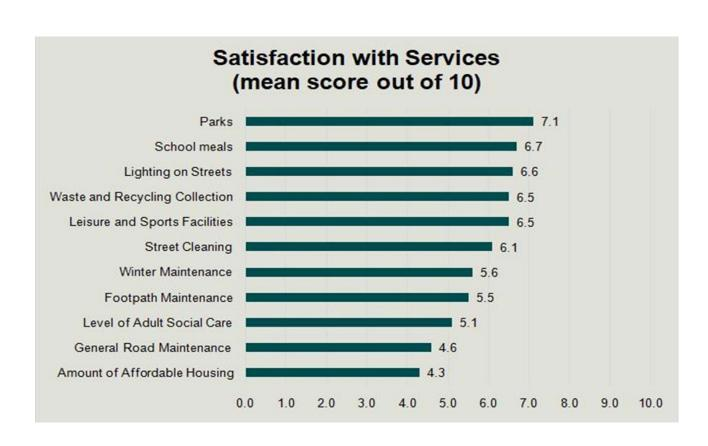
Fair funding review





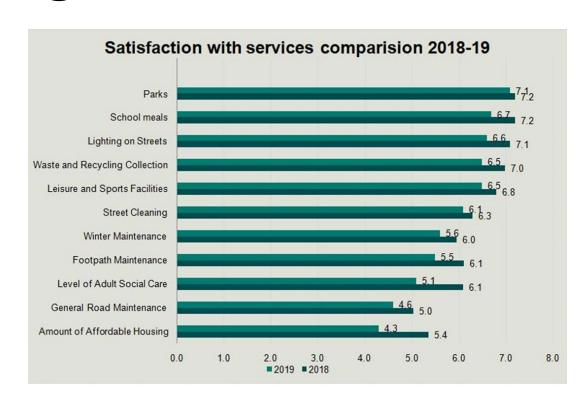


The public!





But.....you're in need of a 'date night'



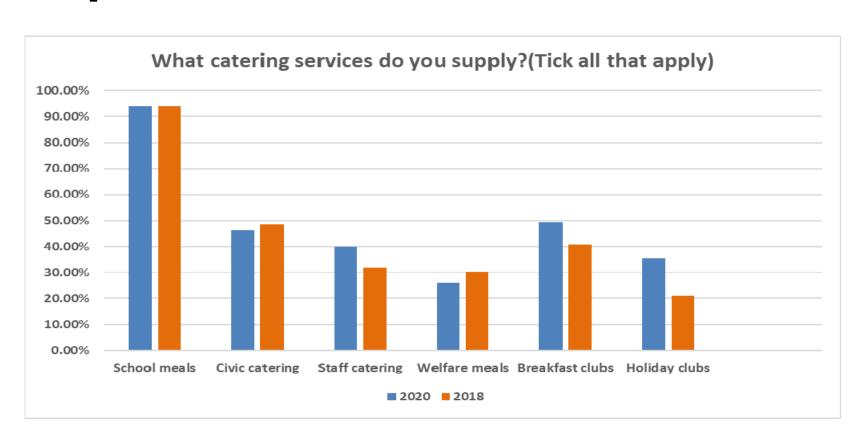


APSE State of the Market Catering





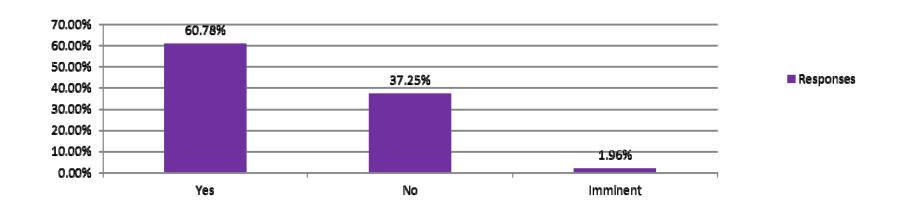
Scope of the service





60.78% pay the higher Living Wage

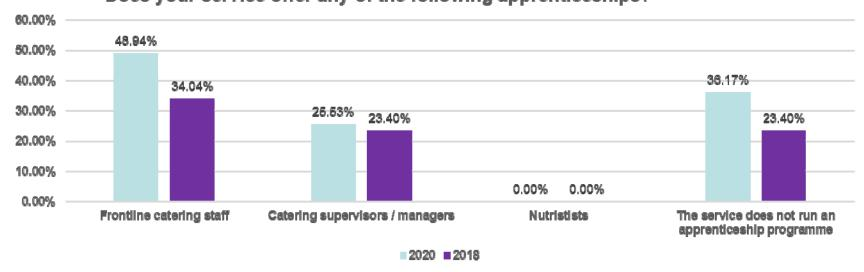
All employers must now pay the National Living Wage -However:Do you pay the higher Living Wage Foundation Living Wage?(currently £10.75 in London and £9.30 elsewhere)





Apprenticeships

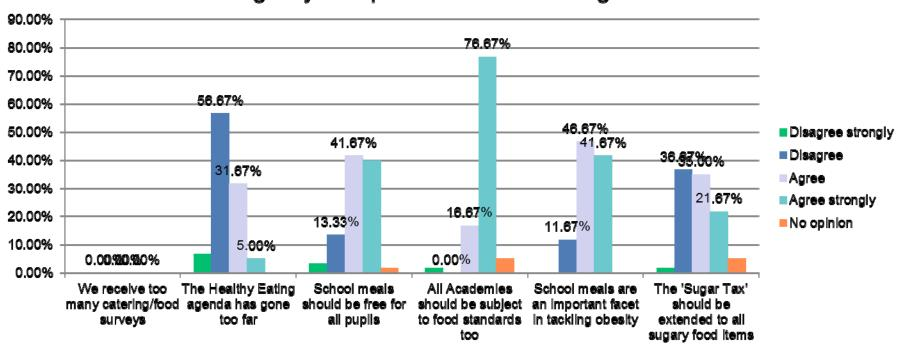
Does your service offer any of the following apprenticeships?





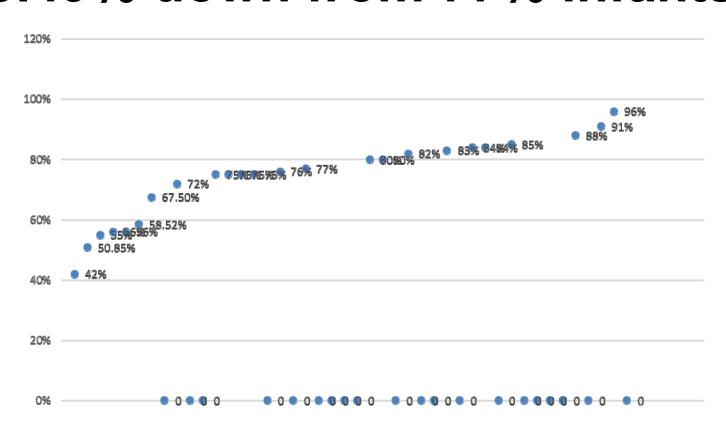
81.67% Agree or agree strongly that school meals should be free for all pupils

Please give your opinion on the following statements





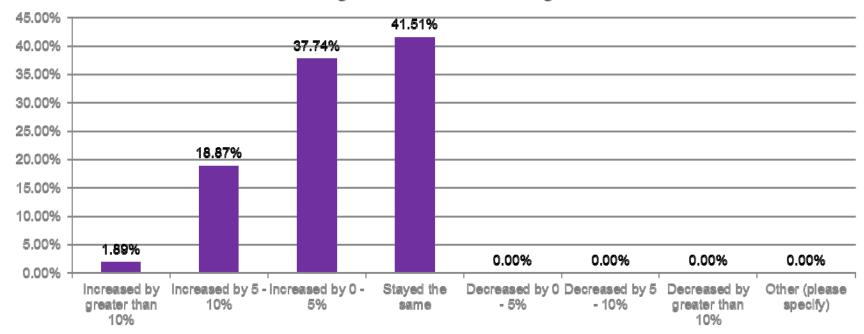
School Meal Uptake - Average 73.49% down from 77% infants





Amount Charged 41.51% stayed the same and over 37% less than a half percent increase

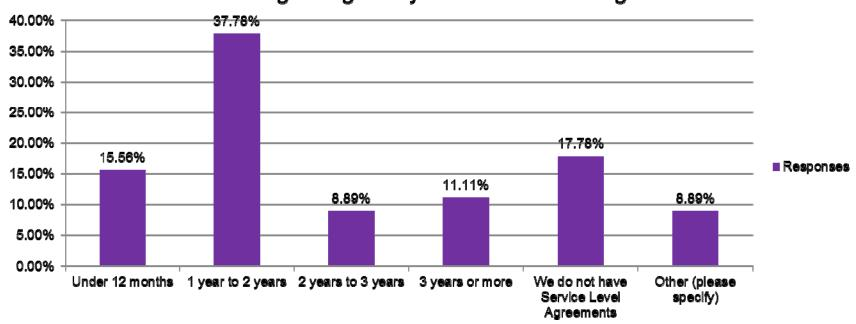






Importance of long-term planning







Sustainability

	Plan to implement	Have implemented	Not Applicable
Introduced a process to reduce food waste	46.51%	48.84%	4.65%
Purchase products from a local supplier	13.16%	73.68%	13.16%
Reduced single use plastics	28.89%	71.11%	0.00%
Installed equipment to reduce energy consumption	37.14%	45.71%	17.14%
Introduced more meat free options	33.33%	59.52%	7.14%



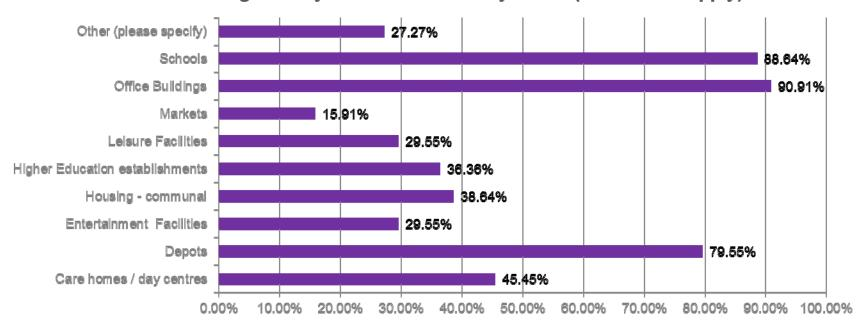
APSE State of the Market Building Cleaning





What buildings does you service clean?

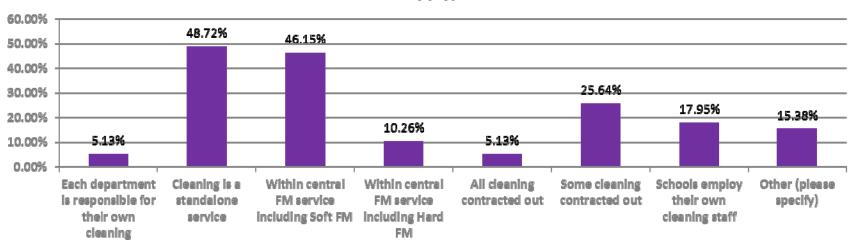
What buildings does your service currently clean?(Tick all that apply)





How are cleaning services organised?

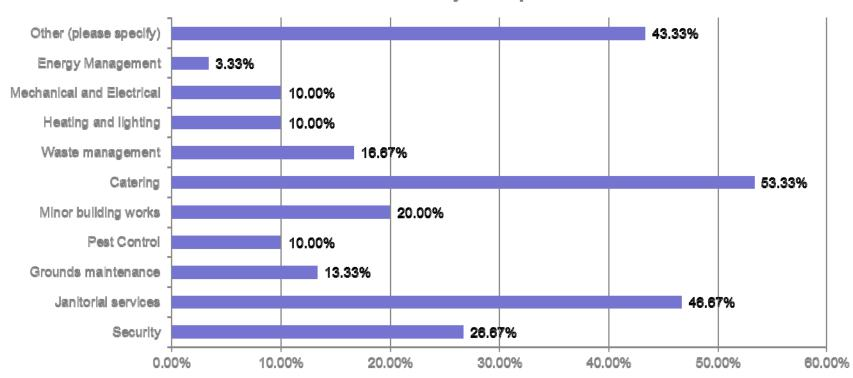






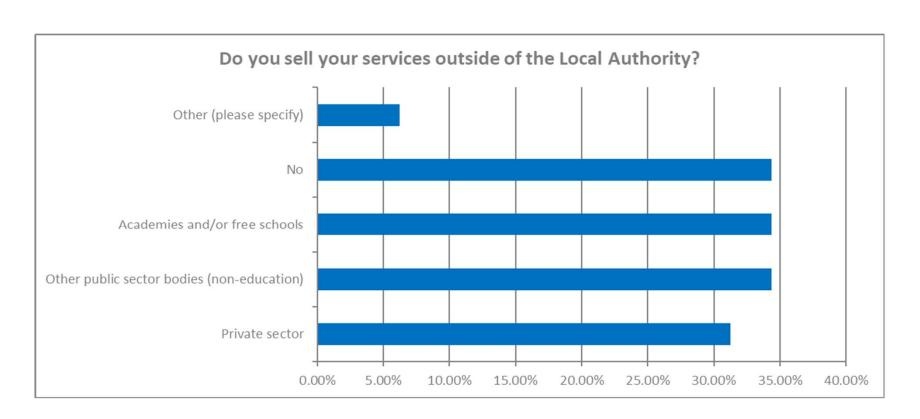
Responsibility for other services?

Which other services are you responsible for?





Services outside the LA





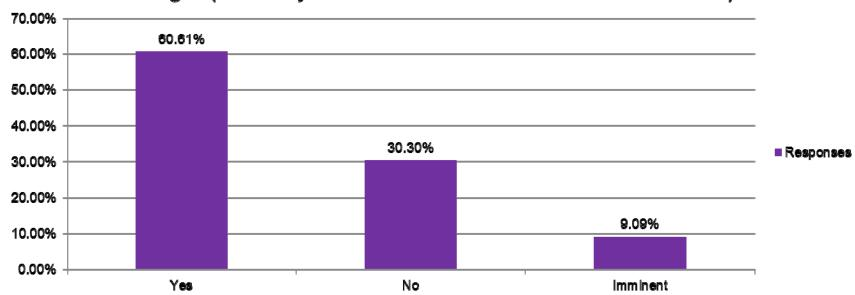
Expected change in the service over the next year

	Reduced	Remain the same	Increased
Hours/frequency per building	62.50%	31.25%	6.25%
Agency labour	31.25%	62.50%	6.25%
Taking over central support functions (e.g. payr	5.56%	88.89%	5.56%
Re-negotiating the specifications	6.67%	30.00%	63.33%
School contract / SLA renegotiation	20.00%	36.67%	43.33%
Cleaning equipment retention	10.00%	50.00%	40.00%
Cleaning equipment specification	6.90%	68.97%	24.14%
Management numbers	35.48%	51.61%	12.90%
Cleaning staff numbers	54.84%	29.03%	16.13%
Team cleaning	10.71%	71.43%	17.86%
Daytime cleaning	14.29%	71.43%	14.29%
Mobile cleaning teams	7.41%	55.56%	37.04%



Pay rates 60.61% pay the higher Living Wage

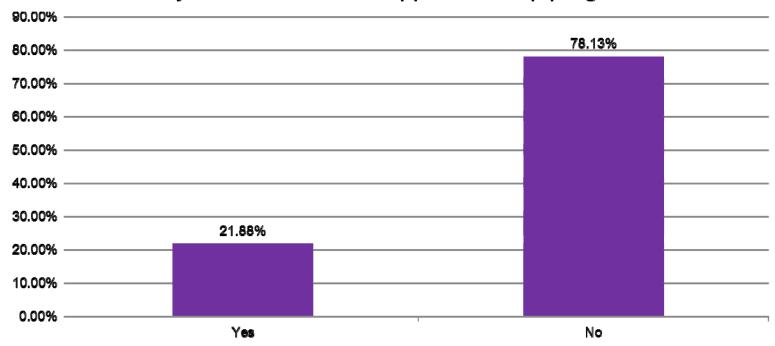
All employers must now pay the National Living Wage -However:Do you pay the higher Living Wage Foundation Living Wage?(currently £10.75 in London and £9.30 elsewhere)





Apprenticeships

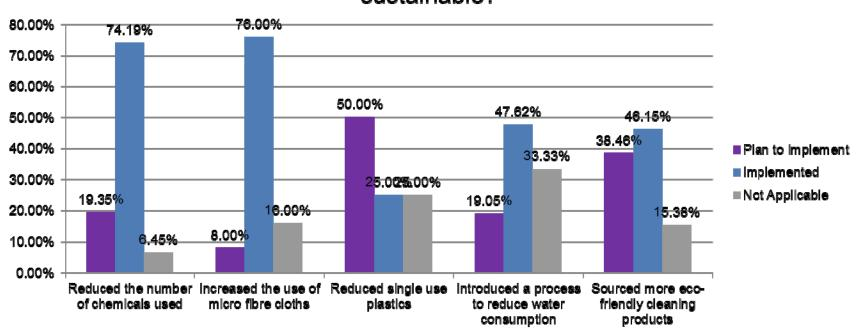
Does your service run an apprenticeship programme





Sustainability: Good news

What measures have you put in place to make the service more sustainable?









The Takeaways.....

- Socially responsible Living Wage
- Commercial could we do better on longer term service level agreements?
- Apprenticeships Community wealth objectives?
- Climate Change positives on sustainability



Wider role of FM services?

- Beyond price
- Subsidy is not a dirty word!
- 'Client' social responsibility the role of school governors and head teachers
- Integration with local economic outcomes
- FM services are part of the solution not the problem!

NEW MUNICIPALISM

Delivering for local people and local economies



Contact details

Mo Baines, Head of Communication and Coordination

Email: mbaines@apse.org.uk









Association for Public Service Excellence

3rd floor, Trafford House, Chester Road, Old Trafford, Manchester M32 0RS.

telephone: 0161 772 1810 **web:**www.apse.org.uk