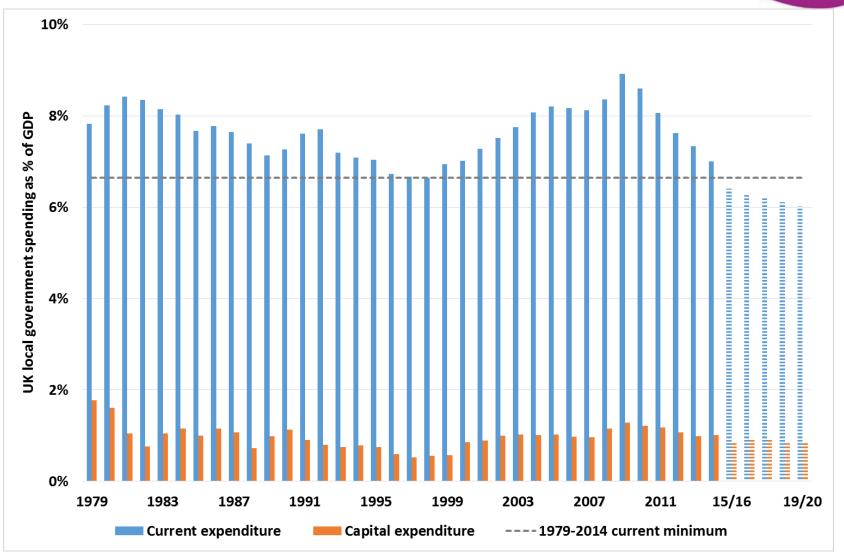


How are Parks services dealing with austerity?

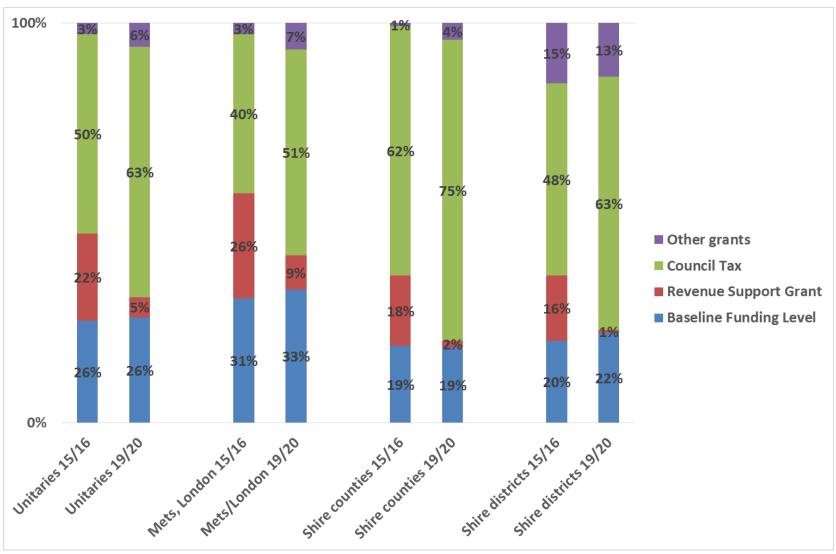
Paul O'Brien, Chief Executive, APSE UK local government spending as a share of GDP: current spending, already below the 1979-2014 minimum, is projected to go on falling to 2020



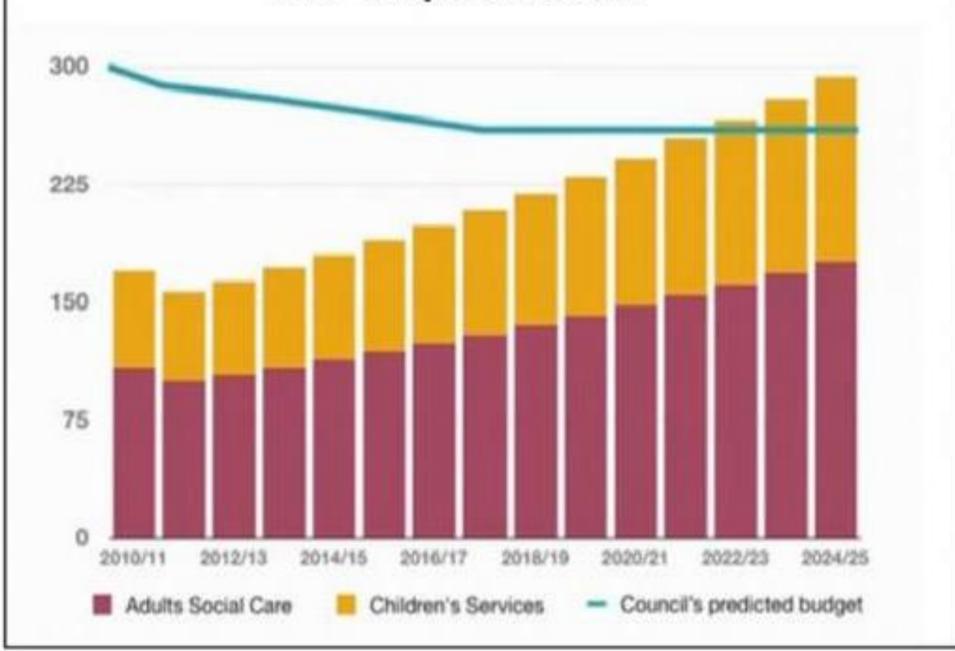


Balance of core spending power 15/16 and 19/20: as RSG shrivels beyond London and the Mets, most LA funding will come from council tax





The 'Graph of Doom'



What has happened to Parks services?



- Neighbourhood grouping
- Total service expenditure %'s in UK
- Average cuts v's areas of deprivation
- Parks £1B
- Average cut 21% to 30%
- Wales phenomenon
- APSE state of the market

State of the market headlines



- 2/3rds expect less than 15% cuts in next 5 years
- Only 15.8% looking at compulsories
- 86% expecting staff cuts of less than 10%
- Some worried about sustainability of existing arrangements
- However, over 90% are part of an integrated streetscene service
- 88% have friends and residents groups volunteering



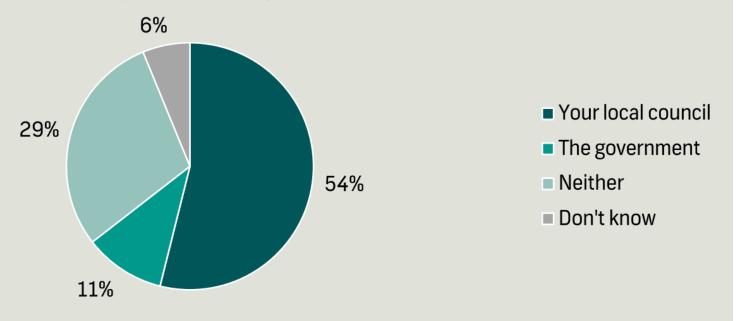
Neighbourhood Services Poll

_

Survation on behalf of the Association for Public Service Excellence

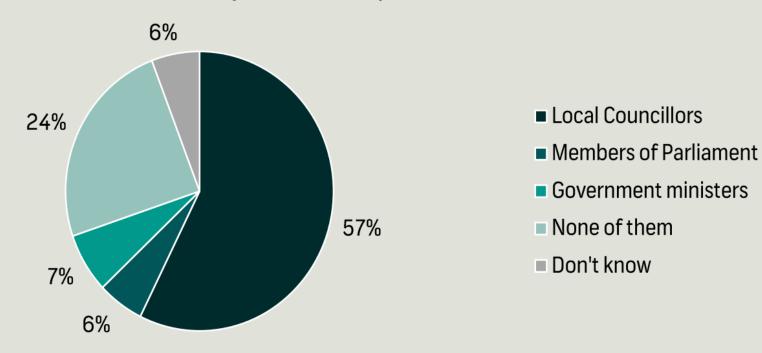


Who do you trust the most to make decisions about how services are delivered and about how services are provided in your local area?



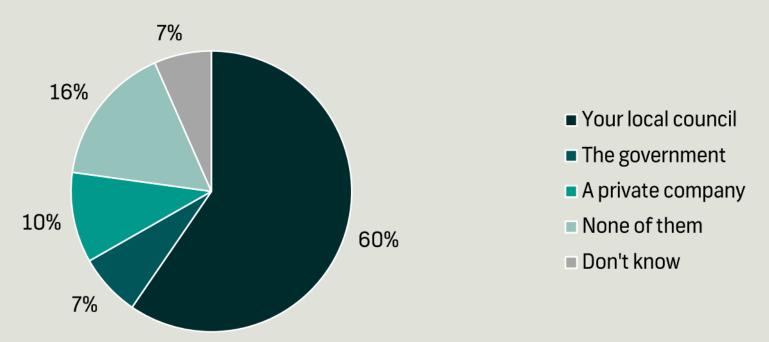


Who do you trust the most to make decisions about how services are provided in your local area?

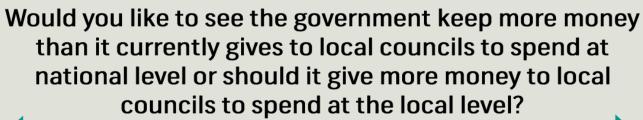


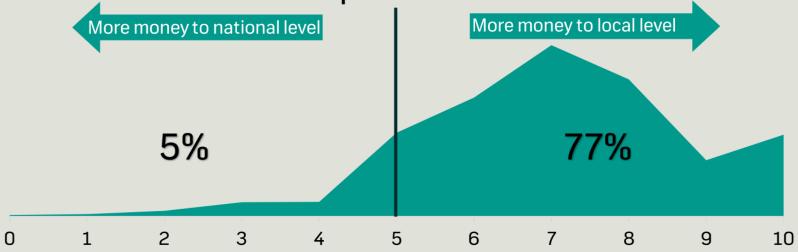


Who do you trust most to deliver services to your local area?









Respondents were asked to place themselves on a scale of 0-10 scale, where 0 meant that they would
like to see the government keep more money than it currently gives to local councils in order to spend
more at the national level and 10 meant that they would like to see the government give more money to
local councils to spend at the local level.

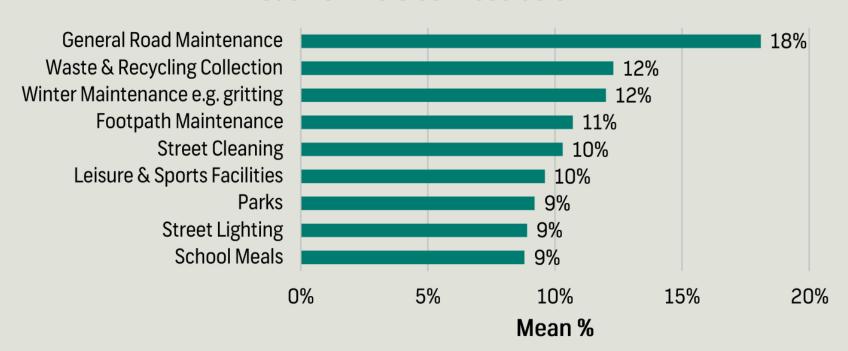




 Respondents were asked to give each of the nine local council services listed a score on a scale of 0-10 (where 0 = very dissatisfied and 10 = very satisfied). The 'Satisfaction Rating' is the average of the weighted results.



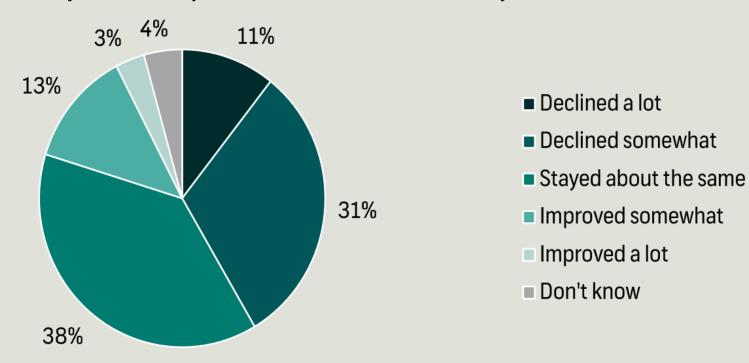
What percentage of the extra money would be spent on each of the 9 services below?



Imagining that local councils were to receive extra funding, respondents were asked to allocate portions
of a notional budget to the nine local services already discussed.

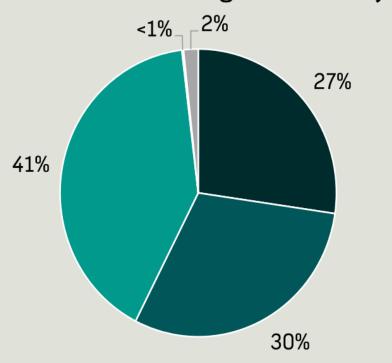


Do you think that local services have declined or improved in your local area in recent years?





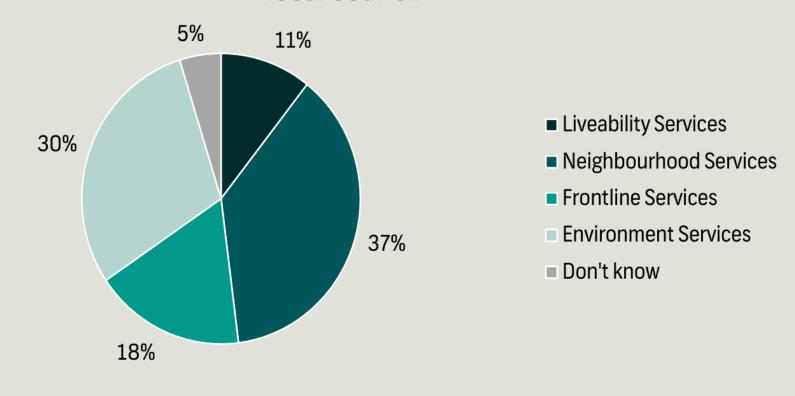
Who do you think is the most responsible for the declining services in your local area?



- The government
- Local councils
- Both are equally responsible
- Neither are at all responsible
- Don't know



What name best describes the services operated by your local council?



What will local government look like in 2020?



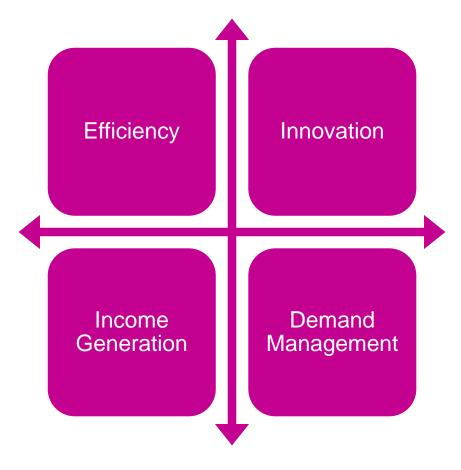
Self Confident



Self Sufficient Self Reliant

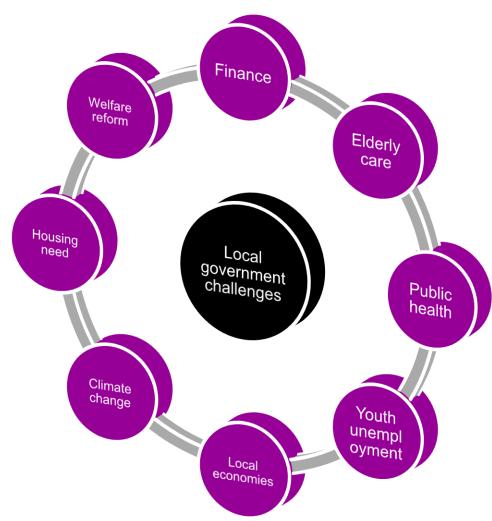






Public policy challenges





Income generation

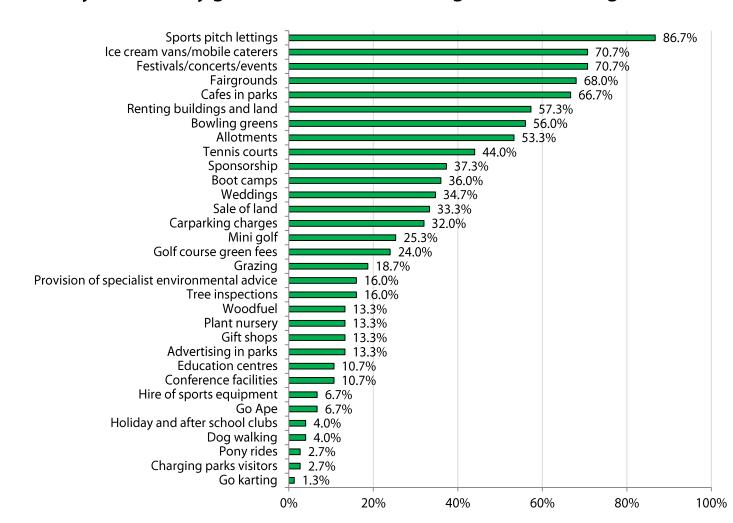




Income generation



What areas do you currently generate income in through fees and charges?



www.apse.org.uk

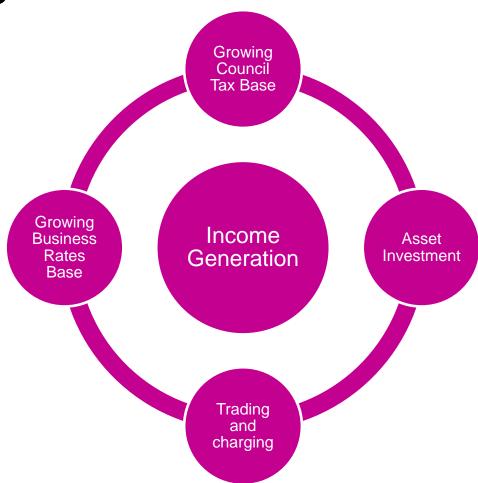
Additional funding



- 'Section 106 money' (89%).
- 'National Lottery Heritage Fund' (60%).
- Receiving income from friends of parks groups (59%).
- Grant funding from other sources risen to (51%).
- Sponsorship received by (48%).
- Figures for 'health funding' (18%).
- Sale of assets rose (e.g. timber) (29%).
- Private funding12%.

Commercialisation Strategy





Case for direct provision



- Democratic accountability
- Council support
- Part of policy solution public health
- Proof of delivery
- Wider role in economy & neighbourhoods
- Ability to have full resource of council
- Focus on todays problem austerity

Conclusions



- Budgets continuing to drop up to 2020
- Sector response been good in terms of cost reduction, efficiency and improving productivity
- Public remain supportive of council parks services
- This only takes us so far
- We now need to seek out income generation opportunities to offset budget cuts
- Need for a commercialisation strategy
- Time for a spirit of municipal entrepreneurialism

LOCAL SERVICES LOCAL SOLUTIONS



Contact details

Paul O'Brien

Chief Executive

Email: po'brien@apse.org.uk

Twitter: @apsetweets

Association for Public Service Excellence

2nd floor Washbrook House, Lancastrian Office Centre, Talbot Road,

Old Trafford, Manchester M32 0FP. **telephone:** 0161 772 1810

fax: 0161 772 1811 **web:**www.apse.org.uk





GB 11409





GB 11132